

Building a Significant Critical Minerals Business

MARCH 2023

ASX: STA

DISCLAIMER & IMPORTANT NOTICES

STRANDLINE

IMPORTANT NOTICE & DISCLAIMER

The purpose of this presentation is to provide general information about Strandline Resources Limited ("Strandline"). It is not recommended that any person makes any investment decision in relation to Strandline based on this presentation. The presentation contains certain statements which may constitute "forward looking statements". Such statements are only predictions and are subject to inherent risks and uncertainties which could cause actual values, results, performance or achievements to differ materially from those expressed, implied or projected in any forward looking statement.

No representation or warranty, express or implied, is made by Strandline that the material contained in this presentation will be achieved or prove to be correct. Except for statutory liability which cannot be excluded, each of Strandline, its employees and advisers expressly disclaims any responsibility for the accuracy or completeness of the material contained in this presentation and excludes all liability whatsoever (including in negligence) for any loss or damage which may be suffered by any person as a consequence of any information in this presentation or any error or omission.

Strandline accepts no responsibility to update any person regarding any inaccuracy, omission or change in information in this presentation or any other information made available to a person nor any obligation to furnish the person with any further information.

All amounts stated within this presentation are stated in Australian Dollars unless otherwise noted. Figures stated within this presentation may contain immaterial rounding differences.

This presentation is authorised for release by the Strandline Board of Directors.

L9, 216 St George Terrace, Perth 6000 enquiries@strandline.com.au +61 8 9226 3130 ABN 32 090 603 642

ADDITIONAL INFORMATION

This presentation should be read in conjunction with the 2022 Annual Report and the Quarterly Activities Report for Dec 2022 together with any announcement made by Strandline in accordance with its continuous disclosure obligations under the Corporations Act. Refer to <u>www.strandline.com.au</u> for full details, including Strandline's 2022 Sustainability Report.

For details of the Coburn Project Updated DFS, Ore Reserves and Mineral Resources and the material assumptions underpinning the production target and financial results refer to the ASX announcements dated 04 June 2020, 16 April 2019 and 14 November 2018.

For details on the Fungoni Maiden Ore Reserve Statement and Updated-DFS refer to the ASX announcements dated 06 October 2017 and 01 November 2018.

For details of the Mineral Resources for the Tajiri Project and Engineering Scoping Study refer to the ASX announcements dated 09 July 2019 and 07 October 2020.

Refer to ASX announcements dated 12 September 2018 and 07 November 2018 for details on Bagamoyo and Sudi exploration projects, respectively.

Also, refer to the Competent Person statements included in this presentation.

TZ Minerals International (TZMI) is a global, independent consulting and publishing company specialising in data, analysis and information across the mineral sands industries. TZMI's Feb-2020 forecast US\$/t nominal pricing has been converted to US\$/t Real pricing by applying a 2.2% pa inflation factor (refer page 5).

BUILDING A SIGNIFICANT CRITICAL MINERALS BUSINESS

TANZANIA GROWTH PROJECTS Fungoni, Tajiri & Bagamoyo

COBURN PROJECT WA Strandline's Flagship Project

Our vision: enriching everyday life





Globally significant growth pipeline in a strategic critical minerals sector



Production ramp-up underway at 100%-owned Coburn mineral sands project in WA



Four shipments of concentrate product sold already totalling ~35,000t valued at ~A\$36 million



Coburn DFS forecast avg. annual EBITDA of A\$104M (for 22.5-37 years) ~55% margin



Strong long term market demand & supply shortfall underpins growth strategy

CORPORATE SNAPSHOT – STRANDLINE IS GROWING





- Highly experienced & diverse board & proven operational team
- Healthy & inclusive high-performance culture
- Sustainable future through responsible mining, innovation & ethical practices

\$438m

market cap @ \$0.35 per share \$67m

cash in bank 31 December 2023 women in Strandline's team

24%

TRIFR 2.2

total recordable injury frequency rate

Share Price & Volume History




MARKET DEMAND IS STRONG AND SUPPLY IS TIGHT

- Critical minerals used in everyday life
- Increasing demand driven by urbanisation, rising living standards, global growth & new applications, incl. electrification & renewables
- Future supply is restricted by mine closures, declining grades & few new quality projects
- Security of supply becoming increasingly important & Strandline's Australian supply provides extra certainty
- Spot prices significantly higher than Coburn DFS assumptions

Strandline is ideally placed to capitalise on strong long term market fundamentals





COBURN MINERAL SANDS PROJECT IN WA





COBURN IS A STRATEGIC LONG LIFE ASSET


+\$104m forecast avg. annual EBITDA 1

+37 yr life 22.5yr reserves + 15yr production targets

~55% forecast EBITDA margin ¹

Coburn commercial production achieved and expansion plans under review

 1 Coburn DFS (04 June 2020) is underpinned by the Coburn JORC-2012 compliant Ore Reserve Statement as per ASX dated 16 April 2019



COBURN PRODUCTION AND CASHFLOW RAMPING UP

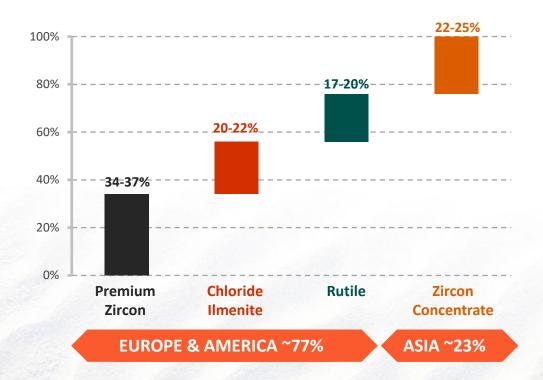


- STRANDLINE
- Production ramp-up of the mine & Wet Concentration Plant (WCP) is progressing to schedule
- Low strip ratio, low slimes, conventional mining, free-flowing sand, coarse grain, rich mineral assemblage & modern processing = LOWER RAMP-UP RISK
- WCP is already approaching nameplate performance levels in terms of throughput, heavy mineral recoveries & grade specification of HMC product
- Quality of the +94% HMC being produced is perfectly in line with the design parameters of the downstream MSP
- Key operational focus remains on improving equipment availability & optimising recoveries to increase consistency at nameplate levels

Strandline has exported ~35,000t of HMC since commencing production on 18 Nov-2022, generating +A\$36m of sales revenue to date

COBURN'S MODERN MINERAL SEPARATION PLANT

- Ore commissioning of MSP is advancing to produce premium final products
- Binding offtake contracts covering 100% of production with leading consumers across Europe, America & China
- Estimated revenue covered by offtake:

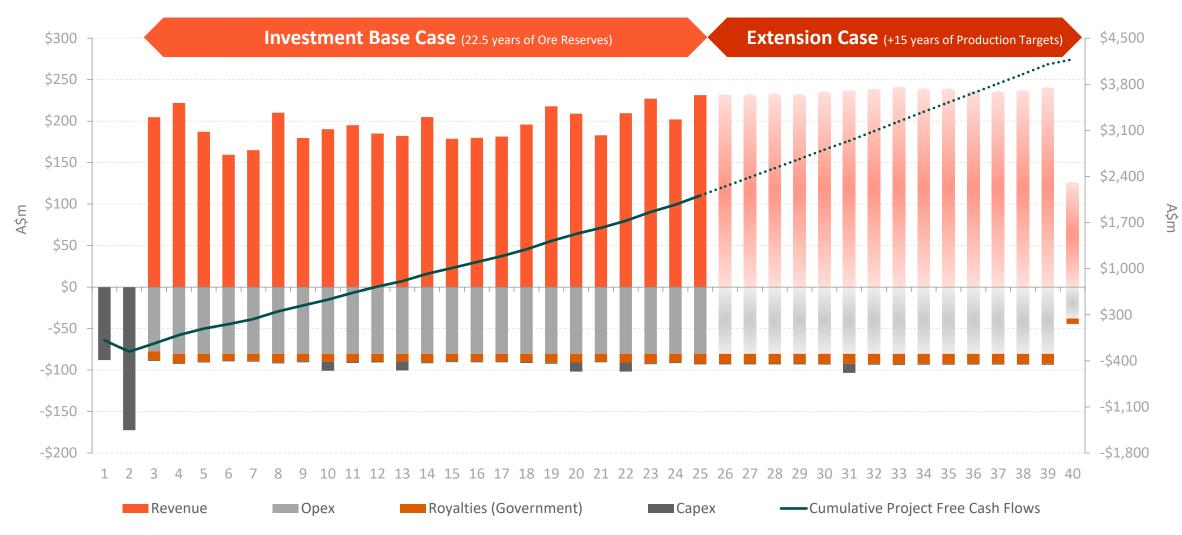




COBURN TO GENERATE HIGH-MARGIN CASH FLOWS



Coburn DFS (2020) forecasts a high-margin revenue-to-operating cost ratio of 2.4 (cash cost basis) and an EBITDA margin of ~55%



COBURN HAS ADOPTED RENEWABLES FROM THE OUTSET





Innovative, low-cost, lowemission hybrid energy solution



9 x 2 mw High Efficiency Gas Generators



11 mw Solar Photo Voltaic



4 mw Dynamic Battery Storage



Potential future Wind Turbines & More Solar

STRANDLINE IS COMMITTED TO SUSTAINABLE MINING



People, Health & Safety

- Relentless focus on health, safety & wellbeing
- Embed a high-performance, psychologically safe culture
- Stay true to our core values & behaviors in all situations
- Promote diversity, inclusion & equal opportunities
- Investing in the success of our people & celebrating success
- Be an employer of choice attracting highly talented people
- Adopt zero-tolerance to bullying, harassment and discrimination


Environment

- Striving for industry best practice & compliance
- Energy efficient mine design & driving emission reductions
- Minimise physical footprint
- Reduce waste and water use, maximizing recycling
- Rehabilitate & offset, fostering rich Biodiversity
- Source environmentally sustainable materials
- Climate change risk management



Community

- Enduring benefits that enhance the communities in which we operate
- Proactively & transparently engage with stakeholders
- Prioritise indigenous engagement & local supply chains
- Respect the beliefs, customs, culture, sensitivities & human rights
- Invest in community & social value-add initiatives



Sustainable Future

- Strong governance & integrity across business functions
- Enable value creation to customers & shareholders
- Ensure we do what's ethically & socially right
- Drive low-cost per ton through innovation & continuous improvement
- Become a reliable critical minerals producer to support future facing industries
- Set ambitious sustainability targets for the future

TANZANIA GROWTH: UNLOCKING IMMENSE VALUE



Pipeline of major mineral sands projects along the coastline of Tanzania

- STRANDLINE
- Strandline (84%) are in joint venture with the Tanzanian Government (16%), titled Nyati
- Fungoni and Tajiri projects are forecast to generate +A\$1.4 billion of EBITDA over ~30 years based on Production Targets and studies
- Fungoni is the first project set for development followed by the large scale Tajiri project near the port of Tanga
- Fungoni and Tajiri benefit from JORC Resources defined from surface, with proximity to port and services infrastructure
- Key environmental approvals already secured, highlighting the strong ESG and economic credentials of Fungoni and Tajiri
- Final approvals and execution planning advancing



BUILDING A SIGNIFICANT CRITICAL MINERALS BUSINESS

STRANDLINE

RIGHT PLACE

Leading mineral sands jurisdictions: Australia & East Africa

RIGHT ESG FOCUS

Adopting responsible mining & renewables from the outset

RIGHT TEAM

Experienced operational team embedding a high performance culture

 $-\overset{\circ}{\otimes}$



RIGHT COMPANY

Multi pronged high-growth strategy; Significant valuation upside

RIGHT TIME

Supply deficit; pricing is strong; New capital projects are required

[↗)

<u>وي</u>

RIGHT ASSETS

Conventional mining & processing, high margin, long life, with premium products



RIGHT COMMODITY

Critical minerals – vital to quality of life, technologies, economics & security



Our vision: enriching everyday life erational 👝





Enriching Everyday Life

APPENDICES

APPENDIX A: WEALTH OF DIVERSE BOARD EXPERIENCE

STRANDLINE



Didier Murcia AM Non-Executive Chair (also Nyati)

Mr Murcia has 30+ years of legal and corporate expertise in resources sector. Honorary Consul for Tanzania in Australia, with extensive Tanzanian experience and high level connections. Currently Chair of Centaurus Resources Limited and Alicanto Minerals Limited



Luke Graham Managing Director and CEO (also Nyati)

Engineering professional with 25+ years' experience in resources sector. MD of Strandline for 5 years. Formerly Regional GM of global minerals engineering and project delivery firm Sedgman Pty Ltd (a member of the CIMIC Group) serving 11 years in various senior leadership roles.



Mark Hancock Non-Executive Director

Mr Hancock, who holds a Bachelor of Business (B.Bus) degree, is a Chartered Accountant (CA) and a Fellow of the Financial Services Institute of Australia, has over 30 years' experience in key financial, commercial and marketing roles in the natural resources sector.



John Hodder Non-Executive Director

Mr Hodder is a Geologist by background with a B.Sc. in Geological Sciences and a B.Com. in Finance and Commerce from the University of Queensland. He spent ten years in the mining and oil and gas industries before completing a M.B.A. at London Business School



Alexandra Atkins Non-Executive Director

Ms Atkins is a Mining engineer, geotechnical engineer and geologist with an MBA (Finance). Graduate of Australian Institute of Company Directors. Chartered Professional Fellow of The AusIMM and Engineers Australia. 25+ years experience in roles that find, design & run mines.



Peter Watson Non-Executive Director

Over 30 years in the professional services industry within the global resources sector, with roles ranging from Technical Engineering, Project Delivery and Project Development, facilities operational management and asset optimization, through to MD-CEO within global organisations.



James Chialo Alternate Non-Executive Director (also Nyati)

Mr Chialo obtained his Business Degree at Notre Dame University in WA and has been a Director of Strandline's Tanzanian subsidiaries since 2016. Mr Chialo is based in Dar es Salaam, Tanzania and is also employed as Strandline's senior manager of Stakeholder and Sustainability.



APPENDIX B: COBURN – RESOURCES & RESERVES

Coburn is a world scale mineral sands deposit, containing a rich zircon-titanium heavy mineral assemblage, with 20Mt of in situ heavy mineral, low slimes, low oversize and strong geological continuity across and along strike

COBURN JORC-2012 GLOBAL MINERAL RESOURCES 1,2,3

Ore ⁽¹⁾					Valuable HM Grade (In-Situ) ⁽²⁾						
Resource Category	Material (Mt)	In situ THM (Mt)	тнм (%)	Ilmenite (%)	Rutile (%)	Zircon (%)	Leucoxene (%)	Slimes (%)	Oversize (%)		
Measured	119	1.5	1.3	45	5	24	6	3	6		
Indicated	607	7.7	1.3	48	7	22	5	3	3		
Inferred	880	10.4	1.2	49	7	21	4	3	1		
Total	1606	19.6	1.2	48	7	22	5	3	2		

Notes:

¹Mineral Resources reported at a cut-off grade of 0.8% THM ²Valuable Mineral assemblage is reported as a percentage of in situ THM content ³Appropriate rounding applied **Source:** Coburn Updated JORC compliant Mineral Resource estimate, 14 November 2018

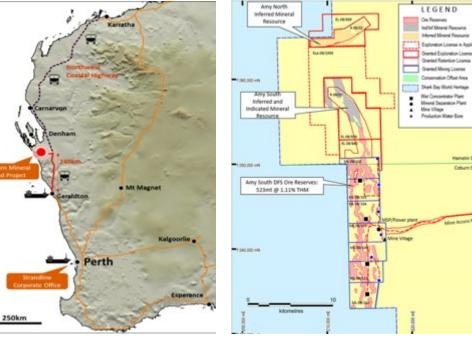
COBURN PROJECT JORC 2012 ORE RESERVE STATEMENT APRIL-2019

ORE RESERVES SUMMARY FOR COBURN PROJECT									
Deposit	December Contraction	Ore	Heavy Mineral						
	Reserve Category	(Mt)	HM (Mt)	THM (%)					
Coburn - Amy South	Proved	106	1.16	1.10					
Coburn - Amy South	Probable	417	4.66	1.12					
	Total ¹	523	5.83	1.11					

Notes:

⁴Total may deviate from the arithmetic sum due to rounding

Source: Coburn Updated JORC compliant Ore Reserve Statement, 16 April 2019



Coburn Project Location Map

Coburn Project Mine Pit and Tenement Outline

Product	Unit	2022	2023	2024	2025+
Zircon	US\$/t	1,540	1,529	1,495	1,495
Rutile	US\$/t	1,178	1,139	1,138	1,138
Chloride Ilmenite	US\$/t	280	283	274	274

 Table:
 Summary of TZMI's Feb-2020 annual price forecast per product used in the Coburn DFS (US\$/t FOB Real)

APPENDIX B: COBURN - MINE LIFE EXTENSION CASE

Potential to increase project Reserves and returns, through evaluation of resources extending north along strike of the current Ore Reserves. A Scoping Study assessment of Amy South Indicated-Inferred material ("Extension Case") has been completed

MINE LIFE "EXTENSION CASE" SCOPING STUDY

- Scoping Study results confirm the potential to increase the mine life 37.5 years (¹⁵ years) and project returns to A\$4.5B overall project EBITDA
- Extension Case pre-tax NPV⁸ of A\$825m, when integrated with the DFS Final Products Case
- Purpose of the Scoping Study was to ascertain the financial benefits of a longer mine life by scheduling production targets from Indicated and Inferred Mineral Resource
- Mineral Resources lie north of the DFS Ore Reserves and represent the strike continuation of the same body of mineralisation
- Production targets are scheduled from year 22.5 when the DFS Ore Reserves are depleted
- No significant capital expenditure is required to access the Extension Case production targets

There is a lower level of geological confidence associated with Inferred Mineral Resources and there is no certainty that further exploration work will result in the determination of Indicated Mineral Resources or that the Production Target itself will be realised. The stated Production Target is based on the Company's current expectation of future results or events and should not be solely relied upon by Investors when making investment decisions. Further evaluation work and appropriate studies are required to establish sufficient confidence that this target will be met

Notes:

¹ The Coburn DFS (04 June 2020) is underpinned by the Coburn JORC-2012 compliant Ore Reserve Statement as per ASX dated 16 April 2019

² The Extension Case Scoping Study referred to in this announcement has been undertaken to evaluate the financial impacts of extending the mine life at the Coburn Mineral Sands Project. It is a preliminary technical and economic study based on low level technical and economic assessments that are insufficient to support the estimation of ore reserves. The Production Target and forecast financial information is based on JORC (2012) Mineral Resources which are reported and classified at approximately 1% Indicated and 99% Inferred. Further exploration, evaluation work and appropriate studies are required before Strandline can estimate ore reserves or provide certainty of a development case for the Mine Life extension case. Given the uncertainties Investors should not make investment decisions solely on the results of the scoping study. No significant capital expenditure will be required to access the Production Target relating to the Extension Case, however additional sustaining capital cost has been allowed and based on calculations in the DFS. Investors should note that there is no certainty that Strandline will be able to raise funding when needed. It is also possible that funding may only be available on terms that may be dilutive to or otherwise affect the value of Strandline's shares.



FINANCIAL EVALUATION – EXTENSION CASE

Category	Update DFS (Jun-2020)	Extension Case only	Extension Case Integrated
Mine Life	22.5yrs	15yrs	37.5yrs
Mine plan	1-22.5yrs	22.5-37.5yrs	1-37.5yrs
Tonnes Mined	523Mt	353Mt	876Mt
Throughput	23.4Mtpa	23.4Mtpa	23.4Mtpa
Сарех	A\$260M	Nil	A\$260M
Revenue	A\$4.37B	A\$3.57B	A\$7.94B
Total Opex (C1)	A\$1.80B	A\$1.20B	A\$3.00B
Total AISC	A\$2.08B	A\$1.41B	A\$3.49B
Avg. annual C1 Cost	A\$361/t	A\$302/t	A\$334/t
Avg. annual AISC ("A")	A\$418/t	A\$347/t	A\$389/t
Avg. annual Basket Price ("B")	A\$877/t	A\$892/t	A\$884/t
Avg. Cash Margin (B-A)	A\$459/t	A\$545/t	A\$495/t
EBITDA	A\$2.35B	A\$2.19B	A\$4.54B
Avg. annual EBITDA	A\$104M	A\$140M	A\$120M

APPENDIX C: FUNGONI -LOW CAPEX DEVELOPMENT

Strandline advancing to develop Tanzania's first major mineral sands mine, unlocking the strategic value of its Tanzanian portfolio

- Fungoni project DFS complete¹ showing strong technical fundamentals
- High-margin revenue-to-opex (C1) ratio of x2.8, pre-tax IRR of 61% and NPV¹⁰ of US\$48.7m
- LOM EBITDA of US\$115m (avg annual US\$18.5m), based on TZMI forecast
- Low capex, modular relocatable design of ~US\$35m excluding financing and corporate costs
- Nedbank CIB finance facility previously signed to underwrite US\$26m debt, subject to finalisation of finance documents and conditions precedent ²
- Mining licence and environmental certificate secured, highlighting the strong ESG and economic credentials of Fungoni and Tajiri
- Fungoni benefits from JORC Resources defined from surface, and proximity to port, road and services infrastructure
- Development timetable, execution strategies and financing structure under review

¹Refer to the ASX Announcement dated 01 November 2018 (Updated DFS) for full details of the material assumptions underpinning Fungoni's production target and



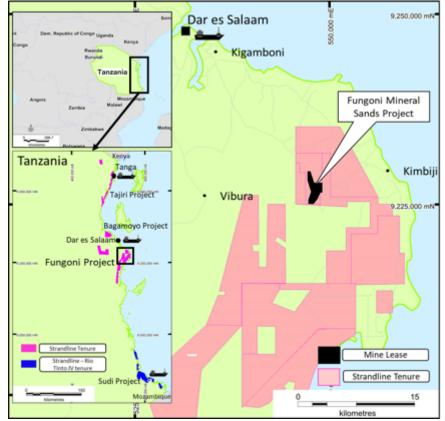


Image: Fungoni 25km from the Dar es Salaam Port



Fungoni Beneficiation Facilities - Preliminary 3D model

financial results

² For information on Nedbank Project Finance Facility Agreement refer ASX Announcement dated 06 April 2020.

APPENDIX C: FUNGONI – DFS DASHBOARD



FUNGONI JORC MINERAL RESOURCES^{1,2,3}

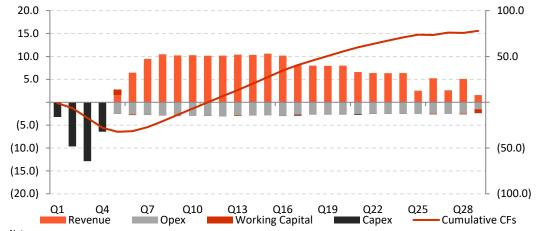
	Ore	5		Valuable HM Grade (In-Situ)						
Resource Category	Material (Mt)	THM (%)	Ilmenite (%)	Rutile (%)	Zircon (%)	Leucoxene (%)	Slimes (%)	Oversize (%)		
Measured	8.8	4.3%	43.3%	4.3%	18.3%	1.0%	18.5%	6.8%		
Indicated	13.0	1.8%	36.7%	4.3%	14.6%	1.4%	24.4%	7.3%		
Total	21.7	2.8%	40.7%	4.3%	16.9%	1.2%	22.0%	7.0%		

FUNGONI JORC ORE RESERVES²

	Ore	Heavy Mineral				
Reserve Category	Material (Mt)	Material (kt)	(%)			
Proven	6.9	341	4.9%			
Probable	5.4	138	2.6%			
Total	12.3	480	3.9%			

Notes: ¹ The Mineral Resource estimate has been classified according to the definitions of the JORC Code (2012). ² Figures are rounded to one decimal place. ³ Mineral Resources reported at a cut-off grade of 1.0% THM.

FUNGONI QUARTERLY NET OPERATING CASH FLOW (US\$M)



Notes: ³Net cash flows are

³Net cash flows are on a US\$ pre-tax, pre-finance basis and excluding corporate overheads.
 ⁴Opex includes Government royalties. Capex includes upfront and sustaining capex.
 Source: Fungoni Original DFS, 6 October 2017 and Updated-DFS, 01 November 2018.

FUNGONI DFS FINANCIAL METRICS

Description	Updated DFS
	Result (Oct-18)
NPV (10% WACC, Real, Pre Tax, no debt)	US\$48.7m
IRR	61.1%
NPV (10% WACC, Real, Post Tax, no debt)	US\$30.8m
IRR	42.1%
NPV (8% WACC, Real, Post Tax, no debt)	US\$34.8m
Operational Cashflow Payback Period of	2.67 years
Initial Capital	
LOM Revenue	US\$184.2m
LOM EBITDA	US\$114.8m
LOM OPEX C1 Costs inc transport	US\$66.1m
LOM All-in Sustaining Costs (AISC)	US\$74.9m
Revenue to C1 Cost Ratio	2.8
Annual Average Operating Margin	US\$391/t
LOM Project Cash Flow	US\$81.7m

Description	Updated DFS Result (Oct-18)
Annual Production Rate (Steady State)	2.0Mt
LOM Production	12.3Mt
Mine Life (Initial)	6.2 Years
Exchange Rate (A\$/US\$)	0.75
Capital Expenditure (Pre-production)	US\$32.1m
Product Price Zircon (FOB) Avg. LOM	US\$1,229/t
Product Price Rutile (FOB) Avg. LOM	US\$1,129/t
Product Price Ilmenite (FOB) Avg. LOM	US\$266/t
Product Price Monazite (FOB) Avg. LOM	US\$1,804/t

Table: DFS Key Assumptions

Notes:

³Refer to the ASX Announcement dated 01 November 2018 (Updated DFS) and 6 October 2017 (Original DFS) for full details of the material assumptions underpinning the production target and financial results for the Fungoni Project.

⁶Calculated on in-ground value per tonne of Ore Reserve material and based on approximate spot prices (Jun-2018) of chloride ilmenite US\$250/t, rutile \$1,050/t (flux), leucoxene US\$900/t, premium zircon US\$1,600/t and monazite US\$2,000/t. Refer overleaf for JORC Mineral Resource and Ore Reserve estimate.

GRADE AND MINERAL ASSEMBLAGE UNDERPIN EXCEPTIONAL IN-GROUND VALUE

US\$18.86/t	US\$6.09/t
PER IN-GROUND	AISC OPEX PER
TONNE ⁶	TONNE MINED⁵

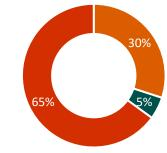


Figure: Fungoni Production by Product (tonnes)

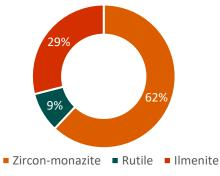


Figure: Fungoni Revenue by Product (US\$m)

APPENDIX D: TAJIRI STUDY CONFIRMS ECONOMICS



Tajiri's rich titanium-dominated resource and low-cost operation underpins longterm production outlook in Tanzania

- Engineering Scoping Study ¹ confirms Pre-tax NPV¹⁰ of US\$205m and IRR of 36%
- LOM revenue US\$1.61b and EBITDA of US\$0.9b (avg US\$37m pa)
- JORC-compliant Resource of 268Mt @ 3.3% THM
- Mine pit optimisation confirms Production Targets of +23 years at a mining rate of 8Mtpa
- Lower-cost hydraulic mining and conventional processing
- High-value product suite of ilmenite, HiTi (rutile-leucoxene), zircon, monazite and garnet concentrates
- 18-month construction duration and capex of US\$125m (excludes financing costs)
- Tajiri benefits from its proximity to existing infrastructure and supports a range of key regional development initiatives
- In light of the Study's strong findings, Strandline is continuing to advance the next phase of project approvals, including application for a special mining licence (which is subject to Cabinet approval)

Notes:

¹Refer to the ASX Announcement dated 07 October 2020 for full details of the material assumptions underpinning Tajiri's production target and financial results.




Image: Tajiri Site Layout and Scoping Study Production Targets

TAJIRI'S NORTHERN TIP IS SITUATED 35KM SOUTH OF THE TANGA PORT TAJIRI RESOURCE HOSTS 8.8MT OF CONTAINED HM: rutile 0.6Mt, zircon 0.3Mt, ilmenite 5.2Mt and almandine garnet 1.5Mt

² Refer ASX Announcement dated 09 July 2019 for Tanga South (Tajiri) JORC Mineral Resource estimate

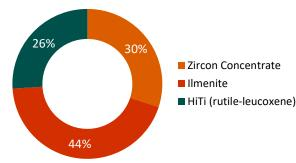
APPENDIX D: TAJIRI – STUDY DASHBOARD



TAJIRI SCOPING STUDY - KEY FINANCIAL METRICS

Description	Tajiri Scoping Study
Mine Life	23.4yrs
Ore Tonnes Mined	185Mt
Ore Throughput	8Mtpa
Сарех	US\$125M
LOM Revenue	US\$1.61B
LOM Opex (C1)	US\$0.66B
LOM AISC	US\$0.76B
Avg. C1 Cost per Product Tonne	US\$124/t
Avg. AISC per Product Tonne ("A")	US\$143/t
Avg. Basket Price ("B")	US\$303/t
Avg. Cash Margin (B-A)	US\$160/t
LOM EBITDA	US\$0.9B
Avg. Annual EBITDA	US\$36.8M

REVENUE BY PRODUCT (%)



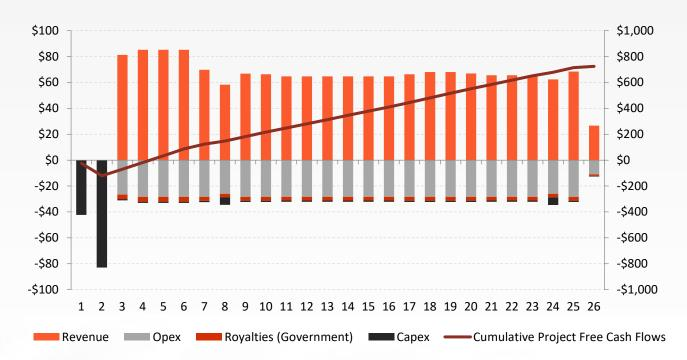
PRE-TAX NPV₁₀ US\$205 MILLION & IRR 36%

LOM REVENUE of US\$1.6 BILLION

ANNUAL EBITDA OF US\$37 MILLION

HIGH MARGIN REVENUE-TO-COST RATIO_(c1) OF 2.4

TAJIRI SCOPING STUDY - ANNUAL NET OPERATING CASH FLOW (US\$M)



Notes: ¹Net cash flows are on a pre-tax, real, pre-finance basis ²Capex includes upfront and sustaining capex

Notes:

¹Refer to the ASX Announcement dated 07 October 2020 for full details of the material assumptions underpinning Tajiri's production target and financial results

²The Tajiri project Scoping Study is a preliminary technical and economic study of the potential viability of developing the project's mine and associated infrastructure. The Scoping Study is based on lower level technical and preliminary economic assessments and is insufficient to support estimation of Ore Reserves or to provide assurance of an economic development case at this stage, or certainty that the conclusions of the Scoping Study will be realised.

Approximately 90% of the total Mineral Resources for the Tajiri Project and approximately 91% of the total ore scheduled for mining in the Scoping Study for the 23.4 years is underpinned by Measured and Indicated Resources. Approximately 10% of the total Resources for the Tajiri Project and approximately 9% of the total ore scheduled for mining in the Scoping Study for the 23.4 years is underpinned by Inferred Resources in the remaining 2 years. There is a lower level of geological confidence associated with Inferred Resources and there is no certainty that further exploration work will result in the determination of further Measured or Indicated Mineral Resources or that the Production Target or preliminary economic assessment will be realised.

APPENDIX D: TAJIRI – JORC RESOURCES

	ST	RA	ND	LI	NE	
--	----	----	----	----	----	--

Summary of Mineral Resources (1)							THM Assemblage (2)					
Deposit	THM % cut-off	Mineral Resource	Tonna ge	Insitu HM	ТНМ	SLIME S	OS	Ilmeni te	Zircon	Rutile	Leucoxe ne	Garnet
		Category	(Mt)	(Mt)	(%)	(%)	(%)	(%)	(%)	(%)	(%)	(%)
Т3	1.70%	Measured	19	0.6	3.4	37	6	64	4	7	0	5
тс	1.70%	Measured	55	1.9	3.5	23	10	42	2	5	0	38
		Total	74	2.5	3.4	27	9	48	3	5	0	30
Tajiri T1	1.50%	Indicated	36	1.3	3.7	34	4	71	6	10	0	3
Tajiri North	1.70%	Indicated	60	1.7	2.8	47	4	75	4	6	1	1
T2	1.70%	Indicated	17	0.5	2.8	32	11	58	4	7	0	18
Т3	1.70%	Indicated	3	0.1	2.8	39	4	66	5	8	1	4
T4	1.70%	Indicated	14	0.4	3.0	24	6	61	4	8	0	12
тс	1.70%	Indicated	35	1.4	4.1	27	9	46	3	6	0	36
		Total	165	5.4	3.3	36	6	64	4	7	0	13
Vumbi	1.70%	Inferred	29	0.9	3.0	30	12	64	4	7	1	2
		Total	29	0.9	3.0	30	12	64	4	7	1	2
		Grand Total	268	8.8	3.3	33	7	59	4	7	0	17



Tajiri Project Location Map and outline of tenements and mine Production Targets

¹ Mineral Resources reported at various THM cut-offs

² Mineral Assemblage is reported as a percentage of insitu THM content

³ Appropriate rounding applied

Notes:

Note: Refer to the ASX announcement dated 09 July 2019 for full details of the JORC-2012 Mineral Resource Estimate for the Tanga South (Tajiri) Project.

APPENDIX E: COMPETENT PERSONS



The information in this report that relates to Exploration Results is based on, and fairly represents, information and supporting documentation prepared by Mr Brendan Cummins, Chief Geologist and employee of Strandline. Mr Cummins is a member of the Australian Institute of Geoscientists and he has sufficient experience which is relevant to the style of mineralisation and type of deposits under consideration and to the activity which has been undertaken to qualify as a Competent Person as defined in the 2012 Edition of the "Australasian Code for Reporting of Exploration Results, Mineral Resources and Ore Reserves". Mr Cummins consents to the inclusion in this release of the matters based on the information in the form and context in which they appear. Mr Cummins is a shareholder of Strandline Resources.

TANGA SOUTH (TAJIRI) MINERAL RESOURCES

The information in this report that relates to Mineral Resources for Tanga South (Tajiri) is based on, and fairly represents, information and supporting documentation prepared by Mr Greg Jones, (Consultant to Strandline and Geological Services Manager for IHC Robbins) and Mr Brendan Cummins (Chief Geologist and employee of Strandline). Mr Jones is a member of the Australian Institute of Mining and Metallurgy and Mr Cummins is a member of the Australian Institute of Geoscientists and both have sufficient experience of relevance to the styles of mineralisation and types of deposits under consideration, and to the activities undertaken to qualify as Competent Persons as defined in the 2012 Edition of the Joint Ore Reserves Committee (JORC) Australasian Code for Reporting of Exploration Results, Mineral Resources and Ore Reserves. Specifically, Mr Cummins is the Competent Person for the drill database, geological model interpretation and completed the site inspection. Mr Jones is the Competent Person for the resource estimation. Mr Jones and Mr Cummins consent to the inclusion in this report of the matters based on their information in the form and context in which they appear.

TANGA SOUTH (TAJIRI) SCOPING STUDY PRODUCTION TARGETS (NO ORE RESERVES DECLARED)

The information in this report that relates to the production targets considered within the Scoping Study is based on information compiled under the direction of Mr Adrian Jones. Mr Jones is a Member of the Australasian Institute of Mining and Metallurgy and is employed by AMC Consultants Pty Ltd. Mr Jones has sufficient experience relevant to the style of mineralization and type of deposit under consideration to qualify as a Competent Person as defined in the JORC Code. Non-mining modifying factors for the production targets are drawn from contributions provided by various sources as stated in the Tanga South (Tajiri) Resource announcement dated 09 July 2019.

FUNGONI MINERAL RESOURCES

The information in this report that relates to Mineral Resources for Fungoni is based on, and fairly represents, information and supporting documentation prepared by Mr Greg Jones, (Consultant to Strandline and Geological Services Manager for IHC Robbins) and Mr Brendan Cummins (Chief Geologist and employee of Strandline). Mr Jones is a member of the Australian Institute of Mining and Metallurgy and Mr Cummins is a member of the Australian Institute of Mining and Metallurgy and Mr Cummins is a member of the Australian Institute of Geoscientists and both have sufficient experience of relevance to the styles of mineralisation and types of deposits under consideration, and to the activities undertaken to qualify as Competent Persons as defined in the 2012 Edition of the Joint Ore Reserves Committee (JORC) Australasian Code for Reporting of Exploration Results. Mineral Resources and Ore Reserves. Specifically, Mr Cummins is the Competent Person for the drill database, geological model interpretation and completed the site inspection. Mr Jones is the Competent Person for the mineral resource estimation. Mr Jones and Mr Cummins consent to the inclusion in this report of the matters based on their information in the form and context in which they appear.

FUNGONI ORE RESERVES

The information in this report that relates to the Fungoni Ore Reserves are based on information compiled under the direction of Mr Adrian Jones. Mr Jones is a Member of the Australasian Institute of Mining and Metallurgy and is employed by AMC. Mr Jones has sufficient experience relevant to the style of mineralization and type of deposit under consideration to qualify as a Competent Person as defined in the JORC Code. Non-mining modifying factors for the Ore Reserve estimate are drawn from contributions provided by various sources. Significant contributors to this report are identified in Table 5 (ASX 6/10/2017) together with their area of contribution.

COBURN MINERAL RESOURCES

The information in this report that relates to Mineral Resources is based on, and fairly represents, information and supporting documentation prepared by Mr Greg Jones, (Consultant to Strandline and Geological Services Manager for IHC Robbins) and Mr Brendan Cummins (Chief Geologist and employee of Strandline). Mr Jones is a member of the Australian Institute of Mining and Metallurgy and Mr Cummins is a member of the Australian Institute of Geoscientists and both have sufficient experience of relevance to the styles of mineralisation and types of deposits under consideration, and to the activities undertaken to qualify as Competent Persons as defined in the 2012 Edition of the Joint Ore Reserves Committee (JORC) Australasian Code for Reporting of Exploration Results, Mineral Resources and Ore Reserves. Specifically, Mr Cummins is the Competent Person for the provision of the drill database, and completed the site inspection. Mr Jones is the Competent Person for the data integration and resource estimation. Mr Jones and Mr Cummins consent to the inclusion in this report of the matters based on their information in the form and context in which they appear.

COBURN ORE RESERVES

The information in this report that relates to the Coburn Ore Reserves is based on information compiled under the direction of Mr Adrian Jones. Mr Jones is a Member of the Australasian Institute of Mining and Metallurgy and is employed by AMC. Mr Jones has sufficient experience relevant to the style of mineralization and type of deposit under consideration to qualify as a Competent Person as defined in the JORC Code.

Non-mining modifying factors for the Ore Reserve estimate are drawn from contributions provided by various sources. Significant contributors to this report are identified in Table 6 (ASX announcement 16 April 2019) together with their area of contribution.

COBURN SCOPING STUDY PRODUCTION TARGETS (NO ORE RESERVES DECLARED)

The information in this report that relates to the Mine Extension Case Scoping Study is based on information compiled under the direction of Mr Adrian Jones. Mr Jones is a Member of the Australasian Institute of Mining and Metallurgy and is employed by AMC Consultants Pty Ltd. Mr Jones has sufficient experience relevant to the style of mineralization and type of deposit under consideration to qualify as a Competent Person as defined in the JORC Code.

Non-mining modifying factors for the production targets are drawn from contributions provided by various sources as stated in the Coburn Ore Reserve announcement dated 16 April 2019.



Luke Graham Managing Director and CEO

+61 415 105200 luke.graham@strandline.com.au

Flavio Garofalo Company Secretary and CFO

Sel

STRANDLINE

+61 418 269 713 flavio.garofalo@strandline.com.au

Paul Armstrong Media Relations - Read Corporate

+61 8 9388 1474 paul@readcorporate.com.au **Corporate (Perth)**

L9, 216 St George Terrace, Perth Western Australia 6000 Australia

PO Box 7127, Cloisters Square, Western Australia, 6850 Australia

Tanzanian

Plot No 431, Mahando Street Msasani Peninsula, Dar-es-Salaam, Tanzania

PO Box 105009 Dar-es Salaam, Tanzania